Coller Research Institute

# Global Private Equity Barometer

Winter 2023-24

Coller Capital

First in Secondaries

## Coller Capital's Global Private Equity Barometer

Since 2004, Coller Capital's *Global Private Equity Barometer* has provided a unique snapshot of worldwide trends in private equity – a twice-yearly overview of the plans and opinions of institutional investors in private equity based in North America, Europe, and Asia-Pacific (including the Middle East).

This 39th edition of the *Barometer* captured the views of 110 private equity investors from around the world. Its findings are representative of the LP population by:

- Investor location
- Type of investing organisation
- Total assets under management
- Length of experience of private equity investing

Contact:
Andrew Kelly
Barometer@CollerCapital.com







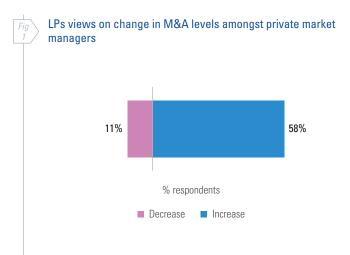
## **Topics**

This edition of the Barometer includes investors' views and plans regarding:

- M&A activity amongst private market managers
- LPs' views on Artificial Intelligence and Machine Learning
- Venture capital recovery rate expectations
- Newly proposed SEC regulations
- Co-investment interest and opportunities
- Continuation vehicles
- Stapled transactions and strategy shift
- Impact of higher interest rates on private credit
- PE transactions financing outlook
- Private wealth capital growth
- APAC buyout opportunities
- GP return expectations
- Performance related compensation
- LPs views on historical and future annual net returns

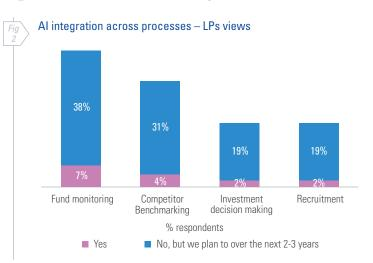
#### Majority of LPs anticipate growth in M&A activity across private market managers

Almost three fifths of LPs expect to see higher volumes of M&A activity amongst private market managers over the next 3-5 years with European LPs expressing strongest support of the notion. Current interest rates, fundraising challenges and increased regulatory costs could be potential factors shaping LP perspectives.



#### Integration of AI across processes expected over the next 2-3 years

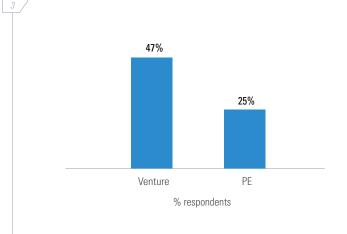
Al integration across processes is expected to increase over the next 2-3 years as LPs recognise potential growth in Al-driven solutions. 38% of LPs plan to implement Al across fund monitoring, whilst 31% stated they would look to utilise Al capabilities as part of their competitor benchmarking efforts. European LPs are most likely to integrate Al across the range of processes. LPs are least likely to integrate AI to improve recruitment or investment decision making.



#### LPs show appetite for AI focused VC funds

Nearly half of LPs report interest in venture funds specifically targeting AI investments. European LPs displayed the strongest investment appetite across both VC and PE Al focused funds.

Broader Al adoption across a range of industries along with future advancements in technology, could pave the way for new market entrants and increased opportunities, leading to sustained LP engagement.

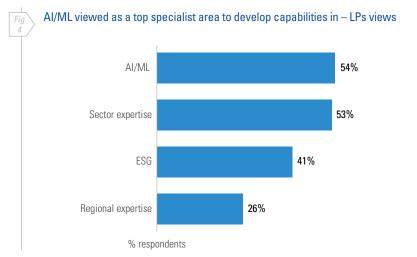


Al focused PE vs Venture Fund investment interest – LP views

#### LPs view AI/ML as a key specialist area to build capabilities in order to improve investment selection abilities

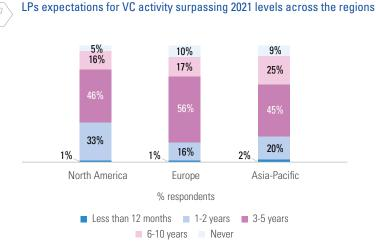
54% of LPs acknowledge the need to develop an in-house AI/ML skillset to enhance their organisational ability to optimise investment decision making.

Over half of LPs also highlighted the importance of developing sector expertise.



#### LPs optimistic for a recovery in VC activity

Whilst LPs don't foresee VC activity exceeding 2021 levels in the next 12 months, a greater display of optimism is evident over the next 1-2 years. LPs are most bullish about a recovery in VC activity in North America compared to the rest of the world. The future VC recovery expectation might be an indication of adjustment in investors' valuation along with risk-return expectations, as they continue to navigate and adapt to the current macro-economic conditions.

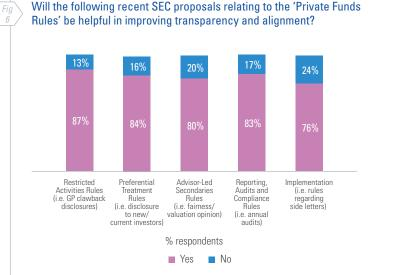


Note: Totals may not add up due to rounding.

#### LPs expect newly proposed SEC regulation to help transparency and alignment

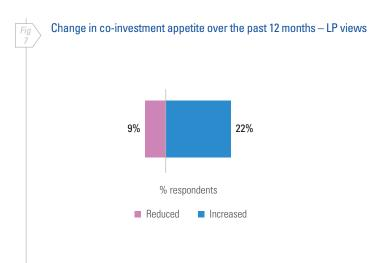
LP's believe SEC's proposed new "Private Funds Rules" would have positive impact on transparency and alignment.

In particular, LPs believe the Restricted Activities Rules, such as GP clawback disclosures, will lead to enhanced transparency.



#### LPs appetite for co-investments has increased over the past 12 months

A fifth of LPs have increased their interest in co-investment opportunities, more than double the number of respondents who expressed a reduced inclination to engage in the strategy. The shift in appetite could be attributed to greater LP sophistication in the selection of investment opportunities, typically lower than fund commitments fees, and a potentially growing aim to commit funds to previously under-allocated strategies.



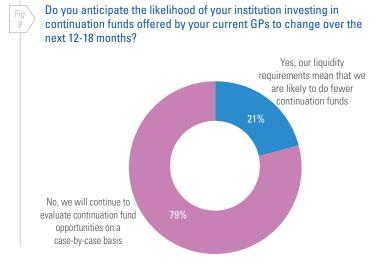
#### Half of LPs anticipate greater availability of co-investment opportunities over the next 12 months

Half of LPs expect to see increased coinvestment deal flow offered by GPs. The view was unanimous among LPs across all regions. LPs demand for co-investment opportunities would likely find a favourable response from GPs which would be keen to accommodate the evolving requirements of their investor base. In turn, LPs' co-investment participation could also widen the scope of potential asset acquisition opportunities.



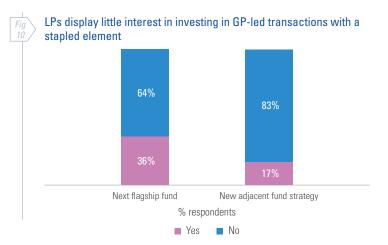
#### Interest in continuation funds likely to remain unchanged

Four fifths of LPs say they will continue to evaluate continuation fund opportunities offered by their GPs on a case-by-case basis. For the remaining respondents, liquidity requirements are likely to constrain their participation in continuation funds.



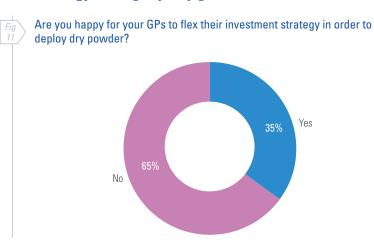
#### LPs express reluctance to invest in GP-leds with a staple

Over four fifths of LPs are not prepared to invest in GP-leds that involve a stapled commitment to a new adjacent fund strategy, whilst nearly two thirds have no interest in participating in GP-leds with a stapled commitment to the GP's next flagship fund.



#### LPs hesitant to see GPs flex investment strategy to deploy dry powder

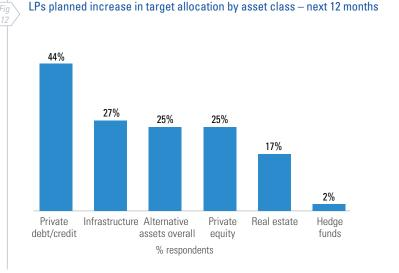
Two thirds of LPs are reluctant to allow their GPs to flex their investment strategy given current market conditions. North American LPs displayed the least willingness to see their GPs adjust their investment strategy, whereas Asian LPs were the most prepared to tolerate GPs flexing their investment approach.



#### LPs most likely to increase target allocation to Private Credit

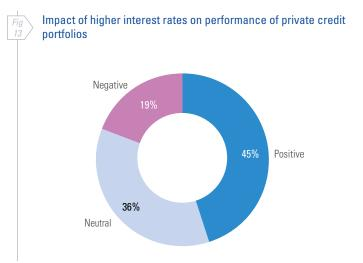
44% of LPs anticipate target allocations to private credit to increase over the next 12 months, the greatest increase of any strategy. In contrast, LPs are most likely to decrease their target allocation to Hedge Funds and Real Estate.

Anticipation of higher for longer interest rates, continued expectations for diminished nearterm bank lending, and unfavourable macroeconomic dynamics will likely continue to provide conditions for private credit to remain an attractive opportunity as a broader set of investors gain experience and exposure to it.



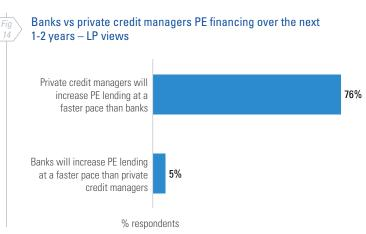
#### Current interest rate environment seen as favourable for private credit portfolios performance

Nearly half of LPs reported that the current interest rate environment has positively impacted the performance of their private credit portfolios. For 36% of the respondents, the effects of higher interest rates on their private credit portfolios are yet to materialise.



#### LPs believe private credit managers will increase PE lending at a faster rate than banks

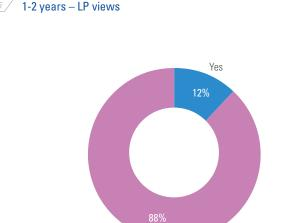
Three quarters of LPs think that private credit managers will lend to private equity at a faster pace than banks over the next 1-2 years. Just 5% of LPs expect bank lending to outpace private credit managers.



Willingness to borrow to finance new fund commitments in the next

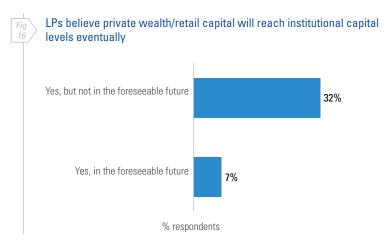
#### Majority of LPs are not prepared to borrow to finance new fund commitments

Nearly 90% of LPs say that they do not see borrowing to fund new commitments as a viable approach over the next 1-2 years. The views were consistent among LPs across all regions.



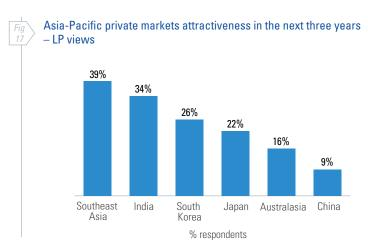
#### LPs see private wealth/retail capital making up a meaningful component of total capital levels over time

One third of LPs anticipate private wealth/retail capital across PE to reach institutional capital levels eventually, whilst 7% of respondents consider this achievable in the foreseeable future.



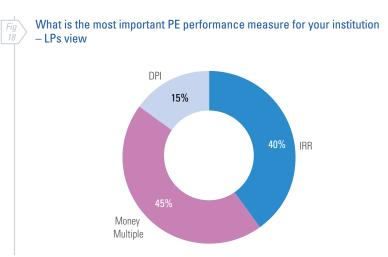
#### India and Southeast Asia viewed as most attractive markets for buyout opportunities in Asia

One third of LPs view India and Southeast Asia as attractive markets for buyout opportunities. Since we last asked LPs for their views in the Summer 2018 Barometer, more LPs are looking at Asia on a country by country basis.



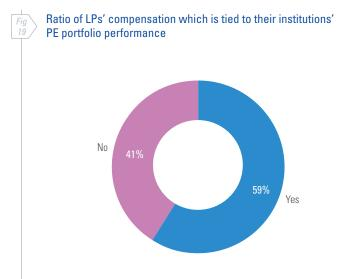
#### Money Multiple and IRR viewed by LPs as the most important performance measures

Over four fifths of LPs believe that money multiple and IRR are the most important performance measures. Only 15% of LPs recognise DPI (Distributed to Paid-in Capital) as the key performance indicator.



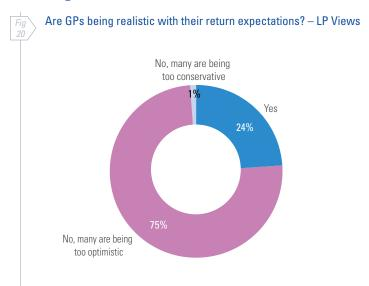
#### Majority of LPs have an element of their compensation tied to the performance of their institutions' PE portfolio

59% of LPs report that a component of their compensation is tied to the performance of their institution's PE portfolio. The relative distribution remains largely the same since last reported in the Summer 2018 Barometer.



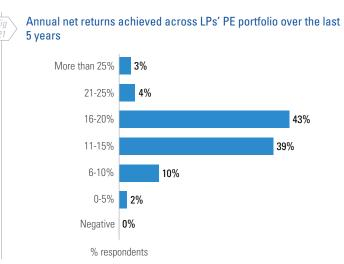
#### LPs view GPs return expectations as too optimistic

Three quarters of LPs believe that GPs are being too optimistic in their returns' expectations.



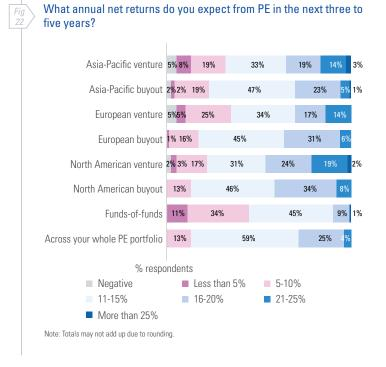
### Over the past 5 years, the majority of LPs have achieved 11-20% annual net returns across their PE portfolio

Fourth fifths of LPs have seen 11-20% annual net returns across their private equity portfolio over the last 5 years. This is a slight decrease from 2018 levels when 85% of respondents achieved returns across the same range.



#### Most LPs expect their PE portfolio to generate net returns within the 11-15% range

59% of LPs expect to achieve annual net returns across their entire PE portfolio within the 11-15% range in the next 3 to 5 years. Buyout seen as able to deliver higher returns overall.



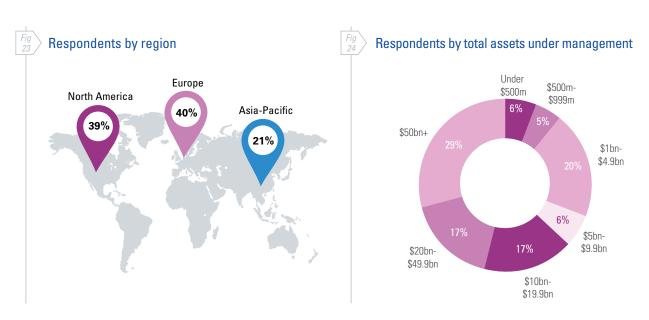
## Coller Capital's Global Private Equity Barometer

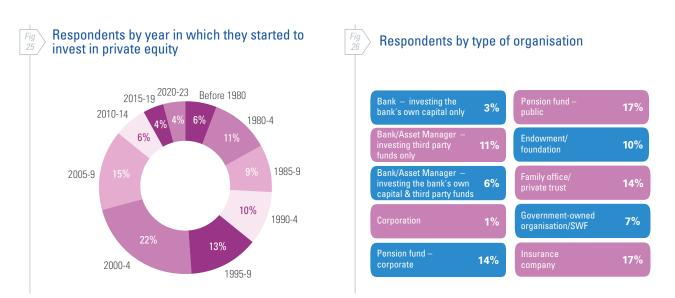
#### Research methodology

Fieldwork for the Barometer was undertaken for Coller Capital from 19 September to 3 November by Arbor Square Associates, a specialist alternative assets research team with over 50 years' collective experience in the PE arena.

#### Respondent breakdown - Winter 2023-24

The Barometer researched the plans and opinions of 110 investors in private equity funds. These investors, based in North America, Europe, and the Asia-Pacific region (including the Middle East), comprise a representative sample of the LP population worldwide. In total, the investors surveyed oversee an aggregate minimum of \$2.2 trillion in assets under management.





#### **About Coller Capital**

Coller Capital, founded in 1990, is one of the world's leading investors in the secondary market for private assets - and widely acknowledged as an innovator in secondaries.

The firm provides liquidity solutions to private markets investors worldwide, acquiring interests in private equity, private credit, and other private markets assets. With headquarters in London, and offices in New York, Hong Kong, Beijing, Seoul and Luxembourg, Coller's multinational investment team has a truly global reach.

In January 2021, the firm closed Coller International Partners VIII, with committed capital (including co-investment vehicles) of just over \$9 billion and backing from over 200 of the world's leading institutional investors.

In February 2022, the firm closed Coller Credit Opportunities I, with committed capital (including co-investment vehicles) of c.\$1.45 billion and backing from over 40 institutional investors.

#### Notes

Limited Partners (or LPs) are investors in private equity funds. General Partners (or GPs) are private equity fund managers. In this Barometer report, the term private equity (PE) is a generic term covering venture capital, growth, buyout, and mezzanine investments.

# LondonNew YorkHong KongColler Capital Limited<br/>Park HouseColler Capital Inc<br/>950 Third AvenueColler Capital Limited<br/>Level 14116 Park StreetNew YorkTwo Exchange SquareLondonNY 100228 Connaught Place<br/>Central<br/>Hong Kong

Tel: +1 212 644 8500

Tel: +852 3619 1300

Tel: +44 20 7631 8500

#### Beijing Seoul Luxembourg Coller (Beijing) Private Coller Capital 37A Avenue John Fund Management Level 21 Seoul Finance Centre Company Limited 506 5F North Tower 136 Sejongdae-ro Luxembourg Kerry Centre Jung-gu No.1 Guanghua Road Chaoyang District 04520 Beijing 100020 South Korea Tel: +86 10 5387 6235 Tel: +822 3782 6890 Tel: +352 2787 4012